

The never-ending evolution of power supplies!



Ultra-Compact AC/DC Programmable Power Supply

PCR-WEA/WEA2 Series

NEW 3 phase 400 V input model

Compact size: 6 kVA in 6U size (PCR6000WEA2)

Up to 36 kVA in one single unit

100% regenerative capability (for "R" models, PCR-WEA2R)

Mix-and-match parallel operation up to 144 kVA

Flexible digital interface: LAN (LXI), USB, RS232C, GPIB (option)

Power line disturbance simulation

Power-saving function

DC output (100% of rated power)

Output frequency up to 5 kHz

Output rating: AC 0 to 320 Vrms, DC 0 to ± 452 V

THE EVOLUTION

More power, more speed, more freedom! While maintaining the high-power density of 6 kVA/6U and 36 kVA in a single housing unit, the maximum output voltage, response characteristics, and load stability have been improved!

Ultra-Compact AC/DC Programmable Power Supply PCR-WEA/WEA2 Series

The PCR-WEA/WEA2 is a series of multifunctional switching AC power supplies that combines accurate, high-power output with an ultra-compact design. The 15 model line-up ranges from 1 kVA to 36 kVA AC/DC with single & 3-phase variable output from 6 kVA and up. The PCR-WEA2 also features a regenerative mode*1 that can drastically reduce power

The PCR-WEA2/WEA2R also supports mix-and-match parallel operation*2 up to 144 kVA for large-scale test systems. Output frequency up to 5 kHz is also available with all models, which is critical for AC applications in avionic industries.

- Compact size: 6 kVA in 6U frame (PCR6000WEA2)
- Up to 36 kVA in a single unit (PCR36000WEA2)
- 100% regenerative-power capability^{*1}
- Mix-and-match parallel operation up to 144 kVA
- Flexible digital interface: LAN (LXI), USB, RS232C, GPIB (option)
- Power line disturbance simulation features
- Sequence function for advanced simulation
- External analog, digital control function (standard)
- Power-saving function

consumption and cut operating costs.

- DC output (100% of rated power)
- Output frequency up to 5 kHz
- Output rating: AC 0 to 320 Vrms, DC 0 to ±452 V
- Analog monitor output (factory option)^{*3}
- *1: Only "R" models (PCR-WEA2R) with 3-phase 200 V/400 V input. For regeneration within the installation site only.
- *2: Parallel operation is available for 6 kVA models and up, with a maximum of 4 units. Same model combination is not required.
- *3: 6 kVA models and higher



PCR6000WEA2

Multi-type

6 kVA



262 mm (10.32 inch)

increased

to

Refer to pg.16 for full scale.

PCR12000WEA2 PCR12000WEA2R Multi-type 18 kVA

PCR6000WEA2

PCR6000WEA2R



PCR18000WEA2 PCR18000WEA2R




Lineup

	Specifications		AC mode	output rating			D	C mode output ra	ating		Input rating (AC rms)			
	Model	Phase	Power capacity	Phase voltage	Max. current *1 (L/H range)	Frequen- cy	Power capacity	Voltage	Max. current *2 (L/H range)	Phase	Voltage (nominal)	Apparent power	Current	
			VA	V	Α	Hz	W	V	А		V	kVA or less	A or less	
Р	CR1000WEA	Single-phase	1 k		10/5		1 k		10/5	Single-phase	100 to 120, 200 to 240	1.4	17/8.5	
Р	CR2000WEA	Single-phase	2 k	30/1	20/10		2 k		20/10	Single-phase	100 to 120, 200 to 240	2.7	32/16	
Р	CR3000WEA2	Single-phase Three-phase	3 k		30/15		3 k		30/15	Single-phase	100 to 120, 200 to 240	4	48/24	
		Single-phase Three-wire	2 k											
	0000004/5400	Single-phase			60/30					3-phase 3-wire 200 V	Line voltage 200 to 240		0.7	
_	CR6000WEA2R	Three-phase	6 k		20/10		6 k		60/30	3-phase 3-wire 400 V	Line voltage 380 to 480	7.8	27	
P	CR6000WEA2	Single-phase Three-wire	4 k							3-phase 4-wire 400 V	Line voltage 380 to 480		14	
		Single-phase			120/60					3-phase 3-wire 200 V	Line voltage 200 to 240			
Р	CR12000WEA2R	Three-phase	12 k	(The spec	40/20	12 k	(The spec guaranteed voltage range)	120/60	3-phase 3-wire 400 V	Line voltage 380 to 480	15.6	53		
Р	CR12000WEA2	Single-phase Three-wire	8 k	voltage range) 1 to 160/				±1.4 to ±226/ ±2.8 to ±452		3-phase 4-wire 400 V	Line voltage 380 to 480		28	
		Single-phase		2 to 320	180/90	1		(L/H output		3-phase 3-wire 200 V	Line voltage 200 to 240			
Р	CR18000WEA2R	Three-phase	18 k	(L/H output range)		to 5000	18 k	range) (Voltage	180/90	3-phase 3-wire 400 V	Line voltage 380 to 480	23.4	80	
Р	CR18000WEA2	Single-phase Three-wire	12 k	(Voltage setting range)				setting range) -227.5 to		3-phase 4-wire 400 V	Line voltage 380 to 480		42	
		Single-phase		0 to 161.0/ 0 to 322.0	240/120			+227.5/ -455.0 to		3-phase 3-wire 200 V	Line voltage 200 to 240			
P	CR24000WEA2R	Three-phase	24 k	0 10 022.0	80/40		24 k	+455.0	240/120	3-phase 3-wire 400 V	Line voltage 380 to 480	31.2	106	
Р	CR24000WEA2	Single-phase Three-wire	16 k							3-phase 4-wire 400 V	Line voltage 380 to 480		56	
		Single-phase			300/150					3-phase 3-wire 200 V	Line voltage 200 to 240			
Р	CR30000WEA2R	Three-phase	30 k		100/50		30 k		300/150	3-phase 3-wire 400 V	Line voltage 380 to 480	39	133	
Р	CR30000WEA2	Single-phase Three-wire	20 k							3-phase 4-wire 400 V	Line voltage 380 to 480		70	
		Single-phase			360/180				3-phase 3-wire 200 V	Line voltage 200 to 240				
Р	CR36000WEA2R	Three-phase	36 k		120/60	/60 36 k 360/180 3	3-phase 3-wire 400 V	Line voltage 380 to 480	46.8	159				
Р	CR36000WEA2	Single-phase Three-wire	24 k							3-phase 4-wire 400 V	Line voltage 380 to 480		84	

^{*1} When the output phase voltage is between 100 Vac and 161 Vac or 200 Vac and 322 Vac, the output current is reduced by the output voltage. When the output frequency is between 1 Hz and 40 Hz,

^{★ 500} Hz Limit Model is available. The PCR-WEA2 Series offers a limited frequency type with a maximum output frequency of 500 Hz.



Features		P4-P5
Performance		р6
Applications		р7
Exterior Design		р10-р11
Specifications		p12-p15
Option/Cable	P	8-p9, p18-p19
•••••	•	


the output current is reduced by the output frequency.

*2 When the output voltage is between 100 Vac and 226 Vac or 200 Vac and 452 Vac, the output current is reduced by the output voltage.

PWM Inverter Type - Programmable AC Power Supply The PCR-WEA/WEA2 Series brings new innovations to the power-electronics industry.

Compact Size!

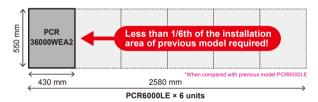
Compared to our previous PWM models, the size of the PCR-WEA has been drastically reduced by 60%. Efficiency has also been increased by approximately 7%, for an overall high efficiency of approximately 85%.



Extremely Power Dense 36 kVA Chassis

The PCR-WEA/WEA2 form factor has been significantly improved, occupying the absolute minimum amount of precious space in your testing facility. The form factor is even further optimized in high power models.

Installation area comparison (36 kVA)
 The PCR-WEA/WEA2 is only 1/6th the size of the PCR-LE!



Weight comparison (36 kVA)
 The PCR-WEA/WEA2 is approximately 80% lighter than the PCR-LE!



Low Ripple Noise

Achieves an extremely low switching noise for a PWM inverter-type AC power supply, with ripple noise as low as 0.25 Vrms.

The PCR-WEA series even boasts similar noise performance with the PCR-LE/LE2 linear amplifier power supply series. The compact, high-power design of the PCR-WEA/WEA2 has been achieved with absolutely no compromises to ripple noise performance.

100% Regeneration Capability, No Time Limit

The PCR-WEA2R models are capable of 100% power regeneration. The power regeneration feature is available with absolutely no reverse load flow time limit. (30% for PCR-LE/LE2)

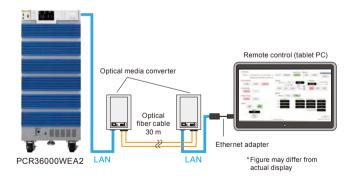
*Regeneration is limited within installation site. Only available in "R" models (PCR-WEA2R) with 3-phase 200 V/400 V input.



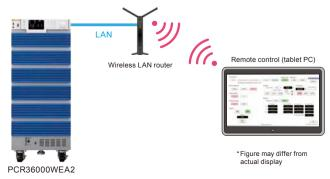
LAN, USB, RS232C Standard Digital Interface

The PCR-WEA/WEA2 series includes a flexible digital interface for users utilizing LAN, USB, and RS232C communication interfaces (GPIB factory option available). LAN connection is LXI compliant, allowing you to monitor and control your device wherever you are via computer, smartphone, or tablet web browser. This feature is particularly important when conducting critical AC tests in anechoic chambers/shield rooms. Additionally, the PCR-WEA can be controlled directly with easy remote-control software for customers with limitations in external communication.

Wired LAN connection (optical cable)



Wireless LAN connection





Output Frequency up to 5 kHz

It has a maximum output frequency up to 5 kHz for critical applications in the defense and avionics industries. The frequency performance of the PCR-WEA allows for simulation of sharp voltage fluctuations required for airborne electronic equipment testing. Furthermore, the compact 6kVA/6U form factor allows for the easy preparation of an automated, one-rack testing system without requiring a costly, specialized power source installation space.

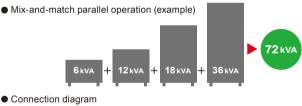


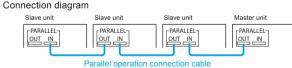
Up to 144 kVA with Parallel Operation

Parallel operation is available on all models by simply connecting an optional parallel operation cable. This feature is available even among different models for a wide range of high power.

*Same input voltage and wiring system required for 6 kVA models and higher.



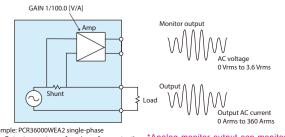




Analog Monitor Output (Factory option)

Instantaneous voltage / current values can be output as voltage waveforms without using a differential probe or current sensor.

It is also possible to output the instantaneous value of the power value. *6 kVA models and higher



Example: PCR36000WEA2 single-phase Output current waveform (waveform output)

outputs by selecting either voltage or current.

DC Output 100% of Rated Power

The PCR-WEA/WEA2 series enables DC output up to 100% of the AC rated power output.

DC output: 100% of AC output rating



Power Saving Mode *6 kVA models and higher

Sleep mode

If the PCR-WEA/WEA2 does not detect output for a certain amount of time, the power unit will go into "sleep mode" and cut power consumption.



Power-saving mode

The power-saving feature allows the PCR-WEA to cut the costs of operation by drawing power from only the necessary power modules required to reach the output setting.

[Example]

Only 6 kVA drawn from the 36 kVA model



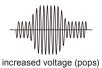
Modular design allows for simple maintenance Each separate power module can be removed and replaced for

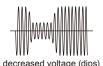
maintenance and calibration. *For models 6 kVA and higher

Power Line Error Simulation

The PCR-WEA/WEA2 series can simulate various power line abnormalities such as power outages, voltage drops (dips) and voltage increases (pops). This feature is useful for the testing of power-source switches and various electronic devices.







5

Built-in parallel operation driver software! Easy parallel operation with a single connection cable.

The PCR-WEA/WEA2 series can be easily configured in a parallel connection with a single cable* per connection for all models 6 kVA and above. This cable can be used in synchronization with a power-interlock cable* to control the ON/OFF status of master/slave units. *Optional

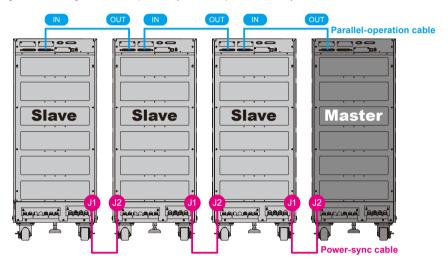
Performance

Example of the combined system using same models

Capacity	Model	Qty	Parallel operation cable	Qty	Power-sync cable	Qty
12 kVA	PCR6000WEA2	2	PC01-PCR-WE	1	LC01-PCR-LE	1
48 kVA	PCR24000WEA2R	2	PC01-PCR-WE	1	LC01-PCR-LE	1
90 kVA	PCR30000WEA2R	3	PC01-PCR-WE	2	LC01-PCR-LE	2
144 kVA	PCR36000WEA2R	4	PC01-PCR-WE	3	LC01-PCR-LE	3

[PCR36000WEA2R 4 units, example of 144 kVA]

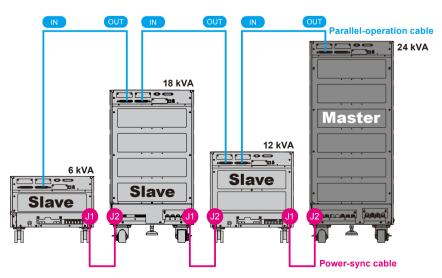
The figure below is a conceptual diagram. Power wiring etc. are also required for system build up. Please consult your local Kikusui distributor.



Example of the combined system using different models

Capacity	Model	Part	Qty
	PCR6000WEA2R	AC/DC Power supplies (6 kVA)	1
	PCR12000WEA2R	AC/DC Power supplies (12 kVA)	1
60 kVA	PCR18000WEA2R	AC/DC Power supplies (18 kVA)	1
Parallel-operation system	PCR24000WEA2R	AC/DC Power supplies (24 kVA)	1
	PC01-PCR-WE	Parallel operation cable	3
	LC01-PCR-LE	Power-sync cable	3

The figure below is a conceptual diagram. Power wiring etc. are also required for system build up. Please consult your local Kikusui distributor.





Applications

For Standard Compliance Testing


Single-phase system



This system can simulate various conditions of phenomena occurring in AC power environments. It can be used for immunity tests of electrical and electronic devices, which are connected to a low-voltage distribution system, or which have DC power input ports, under the standard conditions as specified to the right. The test conditions can be set outside the standard range, allowing the system to be used for preliminary tests prior to standard tests, immunity-margin tests, and stress tests. The KHA3000 harmonic/flicker analyzer combines a PCR-WEA/WEA2 Series AC power supply, LIN Series line-impedance network *1, DSI series IEC dip simulator and application software(Refer to pg.8), allowing tests that conform to IEC standards and JIS standards.

*1 Specially made to order

Three-phase system

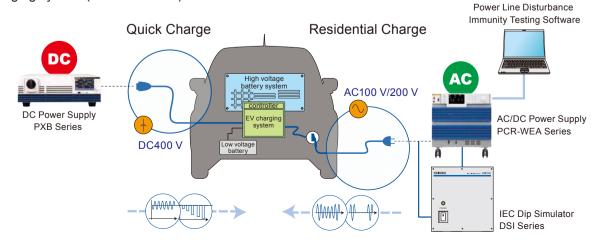


IEC61000-4-11	Voltage dipping, instantaneous power failure and voltage variation
IEC61000-4-13	Higher harmonics wave/interharmonic wave
IEC61000-4-14	Voltage swing
IEC61000-4-27	Unbalance in units
IEC61000-4-28	Variation in power-supply frequency for units with 16 A/phase
IEC61000-4-34	Voltage drop(dip), instantaneous power failure and voltage variation for units with input current exceeding 16 A/phase
IEC61000-4-17	Ripple at the DC input power terminal
IEC61000-4-29	Voltage drop(dip), instantaneous power failure and voltage variation in DC *2
IEC61000-3-2,12	Harmonic electric current limit level
IEC61000-3-3,11	Voltage fluctuation, Flicker limit level

^{*2} Designed for preliminary test purposes.

For Testing of the EV Charging System

EV charging system (item under test)



Simple, user-friendly application software for various standard testing!



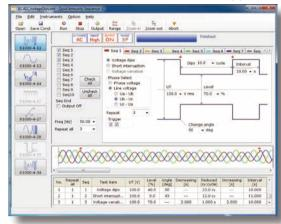
Power Line Disturbance Immunity Testing Software

9-PCR-LE/WE (Quick Immunity Sequencer 2)

List of conformance to the EMC standard tests

		Confo	rming
Standard	Item	Single-phase	Three-phase
IEC61000-4-11	Voltage drop (dip)	✓ *1	✓ *1
Voltage dipping, instantaneous power failure	Instantaneous power failure	✓ *1	✓ *1
and voltage variation	Voltage variation	~	~
	Flat curve	~	~
	Over swing	~	~
	Frequency sweep	~	~
IEC61000-4-13	Odd harmonics the order of which is not a multiple of 3	~	~
Higher harmonics wave/interharmonic wave	Odd harmonics the order of which is a multiple of 3	~	~
	Even harmonics	~	~
	Interharmonics	~	~
	Meister curve	~	~
IEC61000-4-14	Voltage swing	~	~
Voltage swing	Interval	~	~
IEC61000-4-17	Single-phase rectifier circuit	~	-
Ripple at the DC input power terminal	Three-phase rectifier circuit	~	-
IEC61000-4-27 Unbalance in units	Unbalance	-	▲ *2
IEC61000-4-28 Variation in-power supply frequency for units with 16 A/phase	Frequency variation	V	~
IEC61000-4-29	Voltage drop (dip)	~	-
Voltage drop (dip), instantaneous power failure	Instantaneous power failure	▲ *3	-
and voltage variation in DC	Voltage variation	~	-
IEC61000-4-34	Voltage drop (dip)	▲ *4	▲ *4
Voltage drop (dip), instantaneous power failure and voltage	Instantaneous power failure	▲ *4	▲ *4
variation for units with input current exceeding 16 A/phase	Voltage variation	~	~

The latest standards for IEC61000-4 supported!



"Quick Immunity Sequencer 2" (model name: SD009-PCR-LE/WE) is an application soft ware for immunity testing with the AC power supply PCR-WEA/WEA2 series system, based on the power line disturbance standard (IEC61000-4 Series) for the immunity testing of the EMC standard. Not only can it be used for compliance testing based on the latest standards or for some types of preliminary testing, but the software can be also employed for advance checking in development phases and for immunity margin tests, because it allows extended testing conditions to be set as needed

- *1 Conforms to the standard when used in combination with IEC Dip Simulator DSI series. If using the PCR-WEA/WEA2 alone, the voltage dips and short-time power failures are preliminary tests.

 *2 110 %, 95.2 %, 93.5 %, 90 %, 87 %, 80 %, 74 %, 71 %, 66 % need to respond to sudden changes of 1 µs to 5 µs. The voltage response of PCR-WEA/WEA2 is more than 40 µs at FAST, which is a preliminary test.
- $Must support output impedance greater than 100 k\Omega. The PCR-WEA/WEA2 output impedance is less than 100 k\Omega and therefore designed for preliminary testing purposes. Only PCR12000WEA2R conforms to the standards. The PCR-WEA/WEA2 output impedance is less than 100 k\Omega and therefore designed for preliminary testing purposes. Only PCR12000WEA2R conforms to the standards. The PCR-WEA/WEA2 output impedance is less than 100 k\Omega and therefore designed for preliminary testing purposes. Only PCR12000WEA2R conforms to the standards. The PCR-WEA/WEA2 output impedance is less than 100 k\Omega and therefore designed for preliminary testing purposes. Only PCR12000WEA2R conforms to the standards. The PCR-WEA/WEA2 output impedance is less than 100 k\Omega and therefore designed for preliminary testing purposes. Only PCR12000WEA2R conforms to the standards. The PCR-WEA/WEA2 output impedance is less than 100 k\Omega and therefore designed for preliminary testing purposes. Only PCR12000WEA2R conforms to the standards are the PCR-WEA/WEA2 output impedance is less than 100 k\Omega and the PCR-WEA/WEA2 output impedance is less than 100 k\Omega and the PCR-WEA/WEA2 output impedance is less than 100 k\Omega and the PCR-WEA/WEA2 output impedance is less than 100 k\Omega and the PCR-WEA/WEA2 output impedance is less than 100 k\Omega and the PCR-WEA/WEA2 output impedance is less than 100 k\Omega and the PCR-WEA/WEA2 output impedance is less than 100 k\Omega and the PCR-WEA/WEA2 output impedance is less than 100 k\Omega and the PCR-WEA/WEA2 output impedance is less than 100 k\Omega and the PCR-WEA/WEA2 output impedance is less than 100 k\Omega and the PCR-WEA/WEA2 output impedance is less than 100 k\Omega and the PCR-WEA/WEA2 output impedance is less than 100 k\Omega and the PCR-WEA/WEA2 output impedance is less than 100 k\Omega and the PCR-WEA/WEA2 output impedance is less than 100 k\Omega and the PCR-WEA/WEA2 output impedance is less than 100 k\Omega and the PCR-WEA/WEA2 output impedance is less than 100 k\Omega and the PCR-WEA/WEA2 out$
- The device between the range of 16A to 75 A requires having the capability of rapid change with 1 µs to 5 µs. The device exceeding 75 A is not required to have the capability of rapid change with 1µs to 5 µs. (It is relaxed to 1 µs to 50 µs for the device exceeding 75 A.)



Avionics Test Software

012-PCR-LE/WE

Supported Standards

Military Standard: MIL-STD-704A/E/F Civilian Standard: RTCA DO-160F/G Civilian Standard: JIS W0812:2004

"MIL-STD-704" and "DO-160" tests can be easily performed!

Avionics Test Software is software for power standards testing of onboard aircraft equipment. It corresponds to the defense standard "MIL-STD-704", civilian standard "DO-160," and "JIS W0812".

■ Easy to use

Simply select the test item and choose the number you wish to run from the test list.

■ Test items can be edited and saved

It is possible to create dedicated tests for development evaluation and simple confirmation tests.

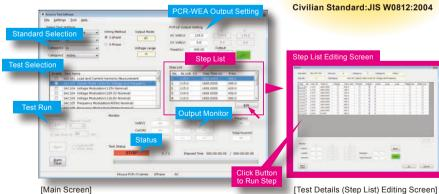
CSV output

Supports measurement data during testing and the output of test reports.

■ Supports 360 V DO-160 Abnormal Test

Surge Voltage 360 V testing of the DO-160 230 V AC system is possible in combination with OT03-PCR-WEA.

- *Separate PBZ20-20A series bipolar power supply is required when performing the SD-160 Section 18 test.
- *Please contact us for the MIL-STD-461 CS101 test.



Defense Standards

Standard Name	Revision/		Inter	DC Testing				
Standard Name	Category	SAC	SVF	TAC	TVF	SXF	LDC	HDC
	Rev. A	~	-	~	-	-	~	-
MIL-STD-704A	Rev. E	~	-	~	-	-	~	~
	Rev. F	~	V	~	~	~	~	~

Civil Standards*

	Standard Name	Revision/	Inter	change Te	sting	DC Testing				
	Standard Name	Category	A CF	A NF *3	A WF *3	Α	D	В	Z	
	RTCA/DO-160	Rev. F	~	A	A	~	~	~	~	
	Section 16	Rev. G	~	A	A	~	~	~	~	
	JIS W0812 *2	2004	~	A	A	~	~	~	~	

- *1 Not applicable to primary standard test items
- 16.5.1.5.1 Normal Surge Voltage and 16.5.2.3.1 Abnormal Surge Voltage for 230 V equipment at RTCA/DO-160F and RTCA/DO-160G
- 16.5.1.5.1 Normal Surge Voltage and 16.5.3.3.1 Abnormal Surge Voltage for 230 V equipment in JIS W0812 Japanese domestic standard corresponding to DO-160 Rev. E
- *3 At a frequency of 600 Hz or higher, the voltage may exceed -1 % of the set value.

^{*} Immunity testing for units with 16 A/phase except for those required by IEC61000-4-34





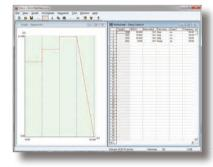
"Wavy" sequence creation software

SD032-PCR-WE (Wavy for PCR-WE)

The software extends the feature of waveform generation and sequence functions.

Easy sequence control without programming knowledge!







Wavy is an application software that supports sequence creation and the operation for Kikusui power supplies and electronic loads.

Wavy allows you to create and edit sequences visually with a mouse without programming knowledge.

- Makes it easier to create or edit the test-condition file required for the sequence operation.
- By using the storage function of test-condition data file, it enables you to manage the test condition of the standard routine test.
- The progress of execution sequence will be displayed in "practical dialogue" with the setting value and the cursor.
- It is possible to observe the intuitionistic output through the "monitor graph" that plots the ongoing monitor value.
- You can save the acquired monitor data as a test result.
- Added "waveform image" window let's you easily keep track of the AC signal.
- Allows you to edit and create a new arbitrary waveform easily. You can instantly write and then output the created arbitrary waveform.
- You can select or deselect the pause function, trigger function, AC waveform etc. as necessary.



Remote-control software for Windows tablet

SD021-PCR-LE/WE (RMT CONT SOFTWARE FOR PCR-LE/WE)

Windows tablet can be used as a remote controller!

The SD021-PCR-LE/WE is software that can control the PCR-WEA/ WEA2 Series. It is capable of changing the setting condition of the "wiring method", "output mode", "voltage range", "voltage value", and "frequency value". And the settings changed by remote control can be saved and recalled. Moreover, it can display the measurement value of the AC power supply. Remote operation and control of the AC power supply can be easily achieved from a distance.

• Operating environment : Intel Core 2 or later / Windows 8.1 / Memory 4 GB / Storage 128 GB / Display resolution 133 x 768 or higher / USB port



Screen display (main screen)

Exterior Design


Front Panel

PCR1000WEA/2000WEA/3000WEA2



Contains an intake port and dust filter for internal cooling of the power unit.

*The eco-friendly function (energy-saving operation function) is not applied with PCR1000WEA, PCR2000WEA and PCR3000WEA2.



Rear Panel

PCR1000WEA


PCR2000WEA

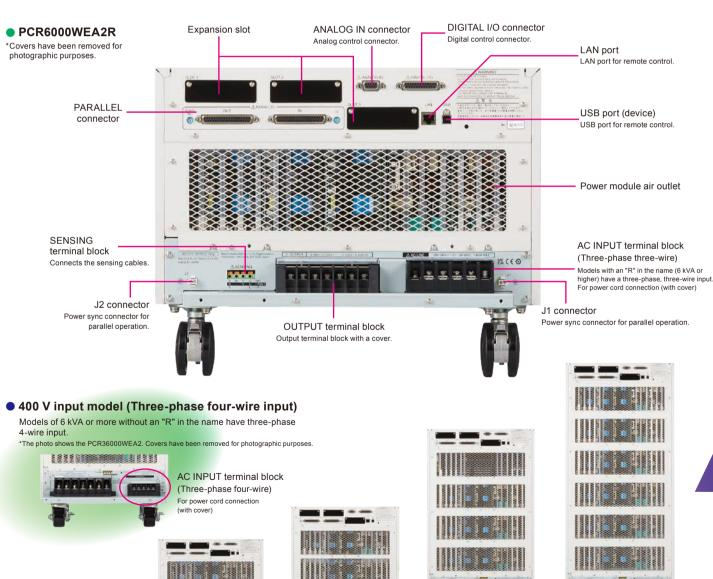
PCR3000WEA2

•PCR6000WEA2



PCR1000WEA/2000WEA/3000WEA2 *The photo shows the PCR3000WEA2. Covers have been removed for photographic purposes.





•PCR12000WEA2

•PCR18000WEA2

•PCR24000WEA2

•PCR18000WEA2R

•PCR24000WEA2R

PCR30000WEA2

PCR36000WEA2

PCR36000WEA2R

PCR30000WEA2R

Specifications

Unless specified otherwise, the specifications are for the following settings and conditions.

- The warm-up time is 30 minutes (with current flowing).
 in an environment with an ambient temperature of 23°C. These values do not guarantee the performance of the PCR-WEA/WEA2.
- setting: Indicates a setting. reading: Indicates the readout value. f.s: Indicates full scale.

Input (AC rms)

pat (AO IIII3)												
		Single-ph	ase output			Single-phase	three-phase swi	tchable model					
	Model	PCR	PCR	PCR	PCR 6000WEA2	PCR 12000WEA2	PCR 18000WEA2	PCR 24000WEA2	PCR 30000WEA2	PCR 36000WEA2			
		1000WEA	2000WEA	3000WEA2	PCR 6000WEA2R	PCR 12000WEA2R	PCR 18000WEA2R	PCR 24000WEA2R	PCR 30000WEA2R	PCR 36000WEA2R			
	1P2W input model	100 Vac to 12	20 Vac / 200 Vac	to 240 Vac *1		_							
	3P3W 200 V input model		_			200 Vac to 240 Vac (3 phase line voltage) *2							
Input frequent provided in the second of the	3P3W 400 V input model		_			380 Vac	to 480 Vac (3 pha	se line voltage) *2	*6				
	3P4W input model		PCR 2000WEA2 2000WEA	3									
Phase			Single-phase		Three-phase								
Nominal in	put Frequency					50 Hz to 60 Hz							
Input frequ	uency range					45 Hz to 65 Hz							
Apparent p	oower	1.4 kVA and less 2.7 kVA and less		4 kVA and less	7.8 kVA and less	15.6 kVA and less	23.4 kVA and less	31.2 kVA and less	39 kVA and less	$46.8\ kVA$ and less			
Power fact	tor *4		0.95(TYP)		200 V: 0.	97(TYP), 400 V:	0.95(TYP) 3P3W	input model / 0.9	5(TYP) 3P4W inp	out model			
	1P2W input model *1	17 A / 8.5 A	32 A / 16 A	48 A / 24 A			-	_					
Maximum	3P3W 200 V input model		_		27 A	53 A	80 A	106 A	133 A	159 A			
current	3P3W 400 V input model		_		14 A	28 A	42 A	56 A	70 A	84 A			
	3P4W input model		_		14 A	28 A	42 A	56 A	70 A	84 A			
Hold-up tim	e for power interruption *4					10 ms							
	1P2W input model		3.5 mA or less				-	_					
	3P3W 200 V input model		_		10 mA or less	15 mA or less	20 mA or less	25 mA or less	30 mA or less	35 mA or less			
current *5	3P3W 400 V input model		_		10 mA or less	20 mA or less	30 mA or less	40 mA or less	50 mA or less	60 mA or less			
	3P4W input model		_				3.5 mA	or less					

^{*1 100} V/200 V input system (auto select) *2 Models with an "R" in the name (6 kVA or higher) have a three-phase, three-wire input. *3 Models of 6 kVA or more without an "R" in the name have three-phase 4-wire input. *4 At output voltage 100 V/200 V, rated output current, sine wave, load power factor 1, output frequency 40 Hz to 1 kHz *5 At output voltage 100 V/200 V, rated output current, sine wave, load power factor 1, output frequency 45 Hz to 65 Hz *6 For the 400V input model, do not connect to transformer equipment with isolation voltage exceeding 300 V. It cannot be connected to a delta-connected power distribution facility with one pole grounded.

Output

Mode PCR 1000WEA 2000WEA2 2000WEA2 2000WEA2 2000WEA2 2000WEA2 3000WEA2 3000WEA			Single-ph	ase output			Single-phase	/three-phase swi	tchable model						
Maximum peak current *11		Model	PCR	PCR	PCR						-				
Inrush current capacity "3 3 times the rated current (0.07 s) *12 1.4 times the rated current (0.5 s)	Inrush cur Efficiency AC voltage *1 Maximum current *1 *6 Phase		1000WEA	2000WEA	3000WEA2										
### Strings current (apacity '3	Maximum	peak current *11				4 times the maximum output current									
Rating	Inrush cur	rent capacity *3				1.4 times the rated current (0.5 s)									
Rating 9	Efficiency	*10		82 %(TYP)		85 %(TYP)									
Setting range Setting range Setting range Setting resolution Setting resolution Setting resolution Setting resolution Setting resolution Setting resolution 10.1 V Setting accuracy (phase voltage) *3 *4 Setting accuracy (phase voltage) *4 Setting accura	AC voltage	e													
Setting resolution Setting accuracy (phase voltage) *3 *4 \$\frac{\text{\$\text{etting accuracy}}{\text{\$\text{current}}}\$ \text{\$\t		Rating					160 V / 320 V *2								
Setting accuracy (phase voltage) *3*4		Setting range				0 V to	161.0 V, 0 V to 32	22.0 V							
### ### ##############################	AC	Setting resolution		0.1 V											
Cline voltage *3 *4 £(0.3 % of setting + 0.3 V), £(0.3 % of setting + 0.6 V) *5				\pm (0.3 % of setting + 0.3 V), \pm (0.3 % of setting + 0.6 V)											
Single-phase output					±	±(0.3 % of setting + 0.3 V), ±(0.3 % of setting + 0.6 V) *5									
Three-phase output	Maximum	Single-phase output	10 A / 5 A	20 A / 10 A	30 A / 15 A	60 A / 30 A	120 A / 60 A	180 A / 90 A	240 A / 120 A	300 A / 150 A	360 A / 180 A				
Single-phase output	current		_		10 A / 5 A	20 A / 10 A	40 A / 20 A	60 A / 30 A	80 A / 40 A	100 A / 50 A	120 A / 60 A				
Power capacity	Phase		1	P			1P2W,	1P3W, 3P4W sw	tchable						
Power capacity Single-phase three-wire output Setting range Setting range range Setting range		Single-phase output	1 kVA	2 kVA		0.1-1/4	40.1574	40.1374	041274	2012/4	001374				
Load power factor	Power	Three-phase output			3 KVA	6 KVA	12 KVA	IO KVA	24 KVA	30 KVA	30 KVA				
Setting range	capacity		-	_	2 kVA	4 kVA	8 kVA	12 kVA	16 kVA	20 kVA	24 kVA				
Resolution	Load power	er factor			0 to 1 (leading or lagging)										
Accuracy *3		Setting range	(0 00 0)												
Phase Resolution — 0.01*13, 0.1° (1 Hz to 500 Hz), 1° (500 Hz to 4 kHz), 2° (4 kHz or more) Accuracy *3 — Within ±(0.4° + fo×0.9°) *8 fo: frequency [kHz] DC voltage Rating *1 -226 V to +226 V, -452 V to +452 V *2 Setting range *1 -227.5 V to +227.5 V, -455.0 V to +455.0 V voltage Resolution 0.1 V Accuracy *9 ±(0.05 % of setting +0.1 V) Maximum current *6 10 A / 5 A 20 A / 10 A 30 A / 15 A 60 A / 30 A 120 A / 60 A 180 A / 90 A 240 A / 120 A 300 A / 150 A 360 A / 180 A	Frequency	Resolution			0.01 Hz(1.00 Hz	to 100.0 Hz), 0.1	Hz(100.0 Hz to 10	000 Hz), 1 Hz(100	0 Hz to 5000 Hz)						
Phase Accuracy *3 — Within ±(0.4° + fo×0.9°) *8 fo: frequency [kHz] DC voltage Rating *1 -226 V to +226 V, -452 V to +452 V *2 Setting range *1 -227.5 V to +227.5 V, -455.0 V to +455.0 V voltage Resolution 0.1 V Accuracy *9 ±(0.05 % of setting +0.1 V) Maximum current *6 10 A / 5 A 20 A / 10 A 30 A / 15 A 60 A / 30 A 120 A / 60 A 180 A / 90 A 240 A / 120 A 300 A / 150 A 360 A / 180 A		Accuracy *3				±0.01 %, Temp	erature coefficien	t: ±0.005 %/°C							
Accuracy *3	Dhooo	Resolution	-	_	0.01*13, 0.1° (1 Hz to 500 Hz), 1° (500 Hz to 4 kHz), 2° (4 kHz or more)										
Rating *1	riiase	Accuracy *3	-	_			Within ±(0.4° +	fo×0.9°) *8 fo: f	requency [kHz]						
DC voltage	DC voltag	е													
Resolution 0.1 V Accuracy *9 ±(0.05 % of setting +0.1 V) Maximum current *6 10 A / 5 A 20 A / 10 A 30 A / 15 A 60 A / 30 A 120 A / 60 A 180 A / 90 A 240 A / 120 A 300 A / 150 A 360 A / 180 A		Rating *1				-226 V to	+226 V, -452 V to	+452 V *2							
Accuracy *9 ±(0.05 % of setting +0.1 V) Maximum current *6 10 A / 5 A 20 A / 10 A 30 A / 15 A 60 A / 30 A 120 A / 60 A 180 A / 90 A 240 A / 120 A 300 A / 150 A 360 A / 180 A						-227.5 V to +		/ to +455.0 V							
Maximum current *6 10 A / 5 A 20 A / 10 A 30 A / 15 A 60 A / 30 A 120 A / 60 A 180 A / 90 A 240 A / 120 A 300 A / 150 A 360 A / 180 A	voltage	Resolution								-					
						, , , , , , , , , , , , , , , , , , , ,									
Power capacity 1 kW 2 kW 3 kW 6 kW 12 kW 18 kW 24 kW 30 kW 36 kW	Maximum	current *6													
	Power cap	pacity	1 kW	2 kW	3 kW	6 kW	12 kW	18 kW	24 kW	30 kW	36 kW				

^{*1} output L range, output H range *2 Specification guaranteed voltage range is 1 V to 160 V/ 2 V to 320 V (AC) and 1.4 V to 226 V/ 2.8 V to 452 V (DC) *3 At ambient temperature of 23 °C±5 °C. *4 No load, output frequency 45 Hz to 65 Hz *5 When the phase angle of 120° of each phase. *6 For output phase voltage of 100 Vdc to 160 Vac/ 200 Vdc to 320 Vdc and output voltage of 100 Vdc to 226 Vdc/ 200 Vdc to 452 Vdc, output current is reduced with output voltage. When the output frequency is between 1 Hz and 40 Hz, the output current is reduced by the output frequency. The output current is 70 % at 1 Hz. *7 On the 500 Hz limit model, the frequency is limited to 1 Hz to 500.0 Hz for three-phase output. *8 Within ±(0.4° + 2.5 µx×360°×fo×10°). The following show the angles obtained by calculating the expression with the specified frequency, within ± 0.5° (at 60 Hz output), within ± 0.8° (at 400 Hz output) *9 With no load at 23°C±5°C. *10 When the output voltage is 100 V or 200 V, the output current is the rated value, the load power factor is 1, and the output frequency is between 40 Hz and 1 kHz. *11 Repeated output is possible when the crest factor is 4. *12 125 Vac/ 250 Vac (output L range/ H range) *13 Waveform bank 0, at 1 Hz to 500 Hz.

Regeneration Function

Only for three-phase, three-wire input models with R at the end of the model name. Single-phase output models and three-phase, four-wire input models

do not have a regen	do not have a regeneration function. For regeneration within the installation site only.											
		Single-phase/three-phase switchable model										
Model	Model		PCR 12000WEA2R	PCR 18000WEA2R	PCR 24000WEA2R	PCR 30000WEA2R	PCR 36000WEA2R					
Maximum regenera	ted power *1	6 kVA	12 kVA	18 kVA	24 kVA	30 kVA	36 kVA					
Maximum reverse	1P2W	60 A / 30 A	120 A / 60 A	180 A / 90 A	240 A / 120 A	300 A / 150 A	360 A / 180 A					
power flow current *1 *2	1P3W 3P	20 A / 10 A	40 A / 20 A	60 A / 30 A	80 A / 40 A	100 A / 50 A	120 A / 60 A					
Regeneration efficie	eneration efficiency *3		85 %(TYP)									
Output current harm	onic distortion		THD: 5 % and	less, each harm	onic: 3 % and less	s (2nd to 40th)						



- *1 When the output phase voltage is between 100 Vac and 161 Vac or 200 Vac and 322 Vac, the output current is reduced by the output voltage.
- When the output frequency is between 1 Hz and 40 Hz, the output current is reduced by the output frequency. The output current is 70 % at 1 Hz.
- *2 When the output voltage is 100 V or 200 V and the output frequency is between 40 Hz and 1 kHz (when the current phase is -90 deg to -180 deg or 90 deg to 180 deg relative to the output voltage)
- *3 When the output voltage is 100 V or 200 V, the output current is the rated value, sine wave, the load power factor is 1, and the output frequency is between 45 Hz to 65 Hz.

Output Voltage Stability (Phase Voltage)

	Single-ph	ase output		Single-phase/three-phase switchable model							
Model	PCR	PCR	PCR	PCR 6000WEA2	PCR 12000WEA2	PCR 18000WEA2	PCR 24000WEA2	PCR 30000WEA2	PCR 36000WEA2		
	1000WEA	2000WEA	3000WEA2	PCR 6000WEA2R	PCR 12000WEA2R	PCR 18000WEA2R	PCR 24000WEA2R	PCR 30000WEA2R	PCR 36000WEA2R		
Line regulation *1		Within ±0.1 %									
Load regulation *2								Ó Hz)			
Output frequency variation *3				n function is enab n function is disa			, Within ±10 %(10	001 Hz to 5 kHz)			
Ripple noise *4					≤ 0.25 Vrms						
Ambient temperature variation *5				±	100 ppm/ °C (TYI	P)					
Total harmonic distortion *6	tal harmonic distortion *6 0.3 % and less(1 Hz to 100 Hz), 0.5 % and less(100.1 Hz to 330 Hz), 1.5 %/kHz and less(330.1 Hz to 5 kHz)										
Transient response *7	Response FAST : 40 µs(TYP)										
Response speed Tr/Tf *8		Respons	se FAST : 40 µs(1	TYP) Response	MEDIUM : 100 µ	ıs(TYP) Respo	nse SLOW : 300	μs(TYP)			

- *1 With respect to changes in the rated range of input voltage.
- *2 With respect to 0 % to 100 % changes in the rating of output current. When the output phase voltage is between 80 V and 160 V (L range) or 160 V and 320 V (H range) and the load power factor is 1, and the response is FAST. At the output terminal block, when the compensation function is not used.
- *3 Voltage variation over 40 Hz to 5 kHz in AC mode with 55 Hz as the reference.
 When the output phase voltage is between 80 V and 160 V or 160 V and 320 V and the load power factor is 1, and the response is FAST, at the output terminal block.
 *4 5 Hz to 1 MHz components in DC mode.
- *5 With respect to changes in the operating temperature range. When the output phase voltage is 100 V or 200 V, with no load.
- *6 When the output phase voltage is between 80 V and 160 V or 160 V and 320 V and the load power factor is 1, and the response is FAST, at the output terminal block.
- *7 When the output voltage is 100 V or 200 V, the load power factor is 1, and the output current changes from 0 A to the rated value and from the rated value to 0 A.
- *8 At 10 % to 90 % of the output voltage.

Measurement

		Single-ph	ase output		Single-phase/three-phase switchable model							
	Model	PCR	PCR	PCR	PCR 6000WEA2	PCR 12000WEA2	PCR 18000WEA2	PCR 24000WEA2	PCR 30000WEA2	PCR 36000WEA2		
		1000WEA 2000WEA	2000WEA	3000WEA2	PCR 6000WEA2R	PCR 12000WEA2R	PCR 18000WEA2R	PCR 24000WEA2R	PCR 30000WEA2R	PCR 36000WEA2R		
Voltage	Resolution		0.1 V									
Rms value	Accuracy *1		DC, 40 Hz to 999.9 Hz : ±(0.3 % of reading +1 V), 1 kHz to 5 kHz : ±(0.5 % of reading +1 V)									
	Resolution		0 to 99.99 A: 0.01 A, 100 to 999.9 A: 0.1 A									
Current Rms value Accuracy *1 *2 45 Hz to 65 Hz : ±(0.3 % of reading +0.3 % of f.s) DC, 40 Hz to 999.9 Hz : ±(0.6 % of reading +0.6 % of f.s) 1 kHz to 5 kHz : ±(1.2 % of reading +1.2 % of f.s)												
Current	Resolution	0 to 99.99 A: 0.01 A, 100 to 999.9 A: 0.1 A										
peak value	Accuracy *1 *3		4 % of f.s									
Active	Resolution					1 W *5						
power	Accuracy *1 *2 *4	45 Hz to 65 Hz: ±(0.3 % of reading +0.3 % of f.s)										
Apparent power	Resolution					1 VA *6						
Power factor	Resolution					0.01						
Phase difference	Resolution					0.1°						
Harmonic	Frequency range (fundamental wave)					10 Hz to 1 kHz						
measure-	Upper limit of harmonic analysis					5th to 50th						
ment	FFT data length					4096						
	Measurement items		Rms voltage and current, phase angle, THD									
Recommended calibration period				1 year								
*1 At ambi	ent temperature of 23 °C	C+5 °C										

- *1 At ambient temperature of 23 °C±5 °C.
- *2 At 10 % to 100 % of maximum rated current, sine wave
- *3 Pulse height of sine wave
- *4 At a power factor of 1.
- *5 When the measured value is 0 to less than 100 W, the resolution is 0.1 W.
- *6 When the measured value is 0 to less than 100 VA, the resolution is 0.1 VA.

Specifications

General

		Single-ph	ase output			Single-phase/three-phase switchable model						
	Model	PCR	PCR	PCR	PCR 6000WEA2	PCR 12000WEA2	PCR 18000WEA2	PCR 24000WEA2	PCR 30000WEA2	PCR 36000WEA2		
		1000WEA	1000WEA 2000WEA	3000WEA2	PCR 6000WEA2R	PCR 12000WEA2R	PCR 18000WEA2R	PCR 24000WEA2R	PCR 30000WEA2R	PCR 36000WEA2R		
Insulation resistance	Between input and chassis, output and chassis, and input and output				500	Vdc, 10 MΩ or m	nore					
Withstand voltage	Between input and chassis, output and chassis, and input and output				1500 \	/ac / 2150 Vdc, 1	minute					
Electromagnetic compatibility (EMC) *1 *2		Complies with the requirements of the following directive and standards. EMC Directive 2014/30/EU EN 61326-1 (Class A*3), EN 55011 (Class A*3, Group 1*4), EN 61000-3-2*5, EN 61000-3-3*5 Applicable under the following conditions The maximum length of all cabling and wiring connected to the product must be less than 3 m.				Complies with the requirements of the following directive and standards. EMC Directive 2014/30/EU EN 61326-1 (Class A*3) EN 55011 (Class A*3, Group 1*4) Applicable under the following conditions The maximum length of all cabling and wiring connected to the product must be less than 3 m.						
Safety *1					with the requirem rective 2014/35/E							
	Operating environment	Indoor use, overvoltage category II										
	Operating temperature range	0 °C to +50 °C (32 °F to +122 °F)										
Environ- mental	Storage temperature range				-10 °C to	+60 °C (14 °F to	+140 °F)					
conditions	Operating humidity range			-	20 %rh to	80 %rh (no cond	lensation)		-			
	Storage humidity range				90 %rh a	nd less (no conde	ensation)					
	Altitude			-		Up to 2000 m			-			
Dimension				1		See page 17			1			
	Models without regeneration function	18 kg (39.7 lb)	21 kg (46.3 lb)	25 kg (55.1 lb)	43 kg (94.8 lb)	66 kg (145.5 lb)	120 kg (264.6 lb)	130 kg (286.6 lb)	160 kg (352.7 lb)	180 kg (396.8 lb)		
Weight	200 V input models with regeneration function	_	_	_	43 kg (94.8 lb)	67 kg (147.7 lb)	120 kg (264.6 lb)	130 kg (286.6 lb)	160 kg (352.7 lb)	180 kg (396.8 lb)		
	400 V input models with regeneration function	_	_	_	46 kg (101.4 lb)	70 kg (154.3 lb)	120 kg (264.6 lb)	140 kg (308.6 lb)	170 kg (374.8 lb)	180 kg (396.8 lb)		
Input term	Input terminal		M6		N	M5 3P3W input model: M8, 3P4W input model: M5				lel: M5		
Output terr	minal		M6		N	M5 M6 M8						
Accessories		Cat			GITAL I/O) conne y), Quick Referen					EA,		

- *1 Does not apply to specially ordered or modified products.
 *2 Only on models that have the CE marking on the panel.
 *3 This is Class A equipment. This product is intended for use in an industrial environment. This product may cause interference if used in residential areas. Such use must be avoided unless the user takes special measures to reduce electromagnetic emissions to prevent interference to the reception of ado and television broadcasts.
- *4 This is Group 1 equipment. This product does not generate and/or use intentionally radio-frequency energy, in the form of electromagnetic radiation, inductive and/or capacitive coupling,
- for the treatment of material or inspection/analysis purpose.

 *5 This does not apply to the PCR6000WEA2R (3-phase 3-wire 200V input model).
- *6 This is Class I equipment. Be sure to ground this product's protective conductor terminal. The safety of this product is only guaranteed when the product is properly grounded.

 *7 Pollution is addition of foreign matter (solid, liquid or gaseous) that may produce a reduction of dielectric strength or surface resistivity. Pollution Degree 2 assumes that only non-conductive pollution will occur except for an occasional temporary conductivity caused by condensation.

Output Impedance Setting

Resistance component

Model		Single-phase output		Single-phase/three-phase switchable model							
		PCR 1000WEA	PCR 2000WEA	PCR 3000WEA2	PCR 6000WEA2	PCR 12000WEA2	PCR 18000WEA2	PCR 24000WEA2	PCR 30000WEA2	PCR 36000WEA2	
					PCR 6000WEA2R	PCR 12000WEA2R	PCR 18000WEA2R	PCR 24000WEA2R	PCR 30000WEA2R	PCR 36000WEA2R	
Lrango	1P	0 Ω to 2000 mΩ	0 Ω to 1000 mΩ	0 Ω to 667 mΩ	0 Ω to 333 m Ω	0 Ω to 167 mΩ	0 Ω to 111 mΩ	0 Ω to 83 mΩ	0 Ω to 67 $m\Omega$	0 Ω to 56 m Ω	
L range	1P3W 3P	_	_	0 Ω to 2000 mΩ	0 Ω to 1000 m Ω	0 Ω to 500 mΩ	0 Ω to 333 mΩ	0 Ω to 250 mΩ	0 Ω to 200 $m\Omega$	0 Ω to 167 $m\Omega$	
H range	1P	0 Ω to 8000 mΩ	0 Ω to 4000 mΩ	0 Ω to 2667 mΩ	0 Ω to 1333 $m\Omega$	0 Ω to 667 m Ω	0 Ω to 444 mΩ	0 Ω to 333 mΩ	0 Ω to 267 $m\Omega$	0 Ω to 222 $m\Omega$	
	1P3W 3P	_	_	0 Ω to 8000 m Ω	0 Ω to 4000 m Ω	0 Ω to 2000 m Ω	0 Ω to 1333 m Ω	0 Ω to 1000 mΩ	0 Ω to 800 m Ω	0 Ω to 667 mΩ	

Reactance component

■ Response: FAST

Model		Single-ph	ase output	Single-phase/three-phase switchable model						
		PCR 1000WEA	PCR 2000WEA	PCR 3000WEA2	PCR 6000WEA2	PCR 12000WEA2	PCR 18000WEA2	PCR 24000WEA2	PCR 30000WEA2	PCR 36000WEA2
					PCR 6000WEA2R	PCR 12000WEA2R	PCR 18000WEA2R	PCR 24000WEA2R	PCR 30000WEA2R	PCR 36000WEA2R
L range	1P	40 μH to 2000 μH	20 μH to 1000 μH	13 μH to 667 μH	7 μH to 333 μH	3 μH to 167 μH	2 μH to 111 μH	2 μH to 83 μH	1 μH to 67 μH	1 μH to 56 μH
	1P3W 3P	_	_	40 μH to 2000 μH	20 μH to 1000 μH	10 μH to 500 μH	7 μH to 333 μH	5 μH to 250 μH	4 μH to 200 μH	3 μH to 167 μH
H range	1P	160 μH to 8000 μH	80 μH to 4000 μH	53 μH to 2667 μH	27 μH to 1333 μH	13 μH to 667 μH	9 μH to 444 μH	7 μH to 333 μH	5 μH to 267 μH	4 μH to 222 μH
	1P3W 3P	_	_	160 μH to 8000 μH	80 μH to 4000 μH	40 μH to 2000 μH	27 μH to 1333 μH	20 μH to 1000 μH	16 μH to 800 μH	13 μH to 667 μH



■ Response: MED

Model		Single-ph	ase output	Single-phase/three-phase switchable model							
		PCR 1000WEA	PCR 2000WEA	PCR 3000WEA2	PCR 6000WEA2	PCR 12000WEA2	PCR 18000WEA2	PCR 24000WEA2	PCR 30000WEA2	PCR 36000WEA2	
					PCR 6000WEA2R	PCR 12000WEA2R	PCR 18000WEA2R	PCR 24000WEA2R	PCR 30000WEA2R	PCR 36000WEA2R	
L range	1P	80 μH to 2000 μH	40 μH to 1000 μH	27 μH to 667 μH	13 μH to 333 μH	7 μH to 167 μH	4 μH to 111 μH	3 μH to 83 μH	3 μH to 67 μH	2 μH to 56 μH	
	1P3W 3P	_	_	80 μH to 2000 μH	40 μH to 1000 μH	20 μH to 500 μH	13 μH to 333 μH	10 μH to 250 μH	8 μH to 200 μH	7 μH to 167 μH	
H range	1P	320 μH to 8000 μH	160 μH to 4000 μH	107 μH to 2667 μH	53 μH to 1333 μH	27 μH to 667 μH	18 μH to 444 μH	13 μH to 333 μH	11 μH to 267 μH	9 μH to 222 μH	
	1P3W 3P	_	_	320 μH to 8000 μH	160 μH to 4000 μH	80 μH to 2000 μH	53 μH to 1333 μH	40 μH to 1000 μH	32 μH to 800 μH	27 μH to 667 μH	

■ Response: SLOW

		Single-ph:	ase output	Single-phase/three-phase switchable model						
Model		PCR	PCR	PCR 3000WEA2	PCR 6000WEA2	PCR 12000WEA2	PCR 18000WEA2	PCR 24000WEA2	PCR 30000WEA2	PCR 36000WEA2
			2000WEA		PCR 6000WEA2R	PCR 12000WEA2R	PCR 18000WEA2R	PCR 24000WEA2R	PCR 30000WEA2R	PCR 36000WEA2R
L range	1P	240 μH to 2000 μH	120 μH to 1000 μH	80 μH to 667 μH	40 μH to 333 μH	20 μH to 167 μH	13 μH to 111 μH	10 μH to 83 μH	8 μH to 67 μH	7 μH to 56 μH
	1P3W 3P	_	_	240 μH to 2000 μH	120 μH to 1000 μH	60 μH to 500 μH	40 μH to 333 μH	30 μH to 250 μH	24 μH to 200 μH	20 μH to 167 μH
H range	1P	960 μH to 8000 μH	480 μH to 4000 μH	320 µH to 2667 µH	160 μH to 1333 μH	80 μH to 667 μH	53 μH to 444 μH	40 μH to 333 μH	32 μH to 267 μH	27 μH to 222 μH
	1P3W 3P	_	_	960 μH to 8000 μH	480 μH to 4000 μH	240 μH to 2000 μH	160 μH to 1333 μH	120 μH to 1000 μH	96 μH to 800 μH	80 μH to 667 μH

Limit Values and Protection Functions (Common Specification)

			Setting range	Setting resolution	
	AC voltage upper I		0.0 V to 322.0 V	0.1 V	
	DC voltage upper DC voltage lower I		-455 V to 455 V	0.1 V	
Voltage	Output	Rms value	14.0 V to 500.5 V	0.1 V	
protection	overvoltage protection(OVP)	Positive peak value Negative peak value	14.0 V to 500.5 V -500.5 V to -14.0 V	0.1 V	
	Power module overvoltage protection		Fixed	_	
	Output undervoltage protection (UVP)		0.0 V to 500.5 V	0.1 V	
Frequency protection	Frequency upper limit Frequency lower limit		1 Hz to 5000 Hz 500 Hz LMT model: 1 Hz to 500 Hz (Three-phase output)	0.01 Hz (1.00 Hz to 100.0 Hz) 0.1 Hz (100.0 Hz to 1000 Hz), 1 Hz (1000 Hz to 5000 Hz)	
Current	Current limit *1		Maximum output current × 0.1 to maximum output current × 1.1	0.01 A (0.35 A to 100.0 A),	
protection	Positive peak current limit Negative peak current limit *2		Maximum output current × 0.1 to maximum output current × 4.2	0.1 A (100.0 A to 1000 A)	
Overheat	Power module ove	rheat protection	Fixed	_	
protection	Fan error		Fixed	_	
Overload pro	tection		Rated current or current limit	Current limit resolution	
Independent	operation detection		Fixed	_	
Sensing error detection			±(10 % +10 V) with respect to the output terminal voltage	_	

^{*1} The current that can actually be supplied is 1.1 times the rated current or the current limit, whichever is less.
*2 The current that can actually be supplied is the maximum peak current or the current limit, whichever is less.

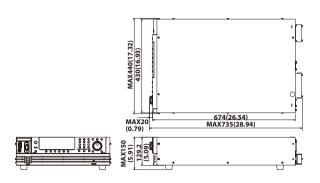
Communication Interface (Common Specification)

	,
USB	Complies with the USB 2.0 specifications; data rate: 480 Mbps (high speed), socket B type, self-powered, Complies with the USBTMC-USB488 device class specifications.
LAN	IEEE802.3, 100Base-TX Ethernet LXI Rev.1.5 2016 (extended functions: VXI-11, HiSLIP, IPv6), data rate: 100 Mbps (auto negotiation, full speed) AUTO MDIX function IPv4, RJ45 connector, category 5, straight cable Complies with SCPI Specification 1999.0
RS232C	Complies with the EIA232D specifications, asynchronous full duplex, D-SUB 9-pin connector (male), crossover cable (null modem), 9600bps/19200bps/38400bps/57600bps/115200bps
GPIB (option)	Complies with IEEE Std 488.1-1987 SH1, AH1, T8, L4, SR0, RL0, PP0, DC0, DT0, C0, E1 24-pin connector (receptacle)

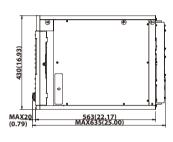


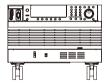
Dimensions (Unit:mm(inches))

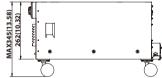
■PCR1000WEA/ PCR2000WEA/ PCR3000WEA2



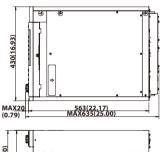
■PCR6000WEA2/ PCR6000WEA2R




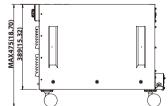




■PCR12000WEA2/ PCR12000WEA2R







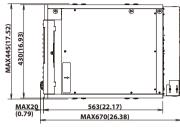
Dimensions


Model	Dimensions(mm(inch))(Maximum size)
PCR1000WEA	430(16.93")(440(17.32"))W×129.2(5.09")(150(5.91"))H×674(26.54")(735(28.94"))Dmm
PCR2000WEA	430(16.93")(440(17.32"))W×129.2(5.09")(150(5.91"))H×674(26.54")(735(28.94"))Dmm
PCR3000WEA2	430(16.93")(440(17.32"))W×129.2(5.09")(150(5.91"))H×674(26.54")(735(28.94"))Dmm
PCR6000WEA2R	430(16.93")W×262(10.32")(345(13.58"))H×563(22.17")(635(25.00"))Dmm
PCR6000WEA2	430(16.93")W×262(10.32")(345(13.58"))H×563(22.17")(635(25.00"))Dmm
PCR12000WEA2R	430(16.93")W×389(15.32")(475(18.70"))H×563(22.17")(635(25.00"))Dmm
PCR12000WEA2	430(16.93")W×389(15.32")(475(18.70"))H×563(22.17")(635(25.00"))Dmm

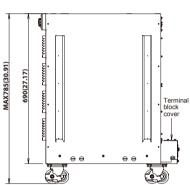


■ PCR18000WEA2/ PCR18000WEA2R PCR24000WEA2/ PCR24000WEA2R

- This figure shows 200 V model.
 The 400 V model includes a terminal block cover.



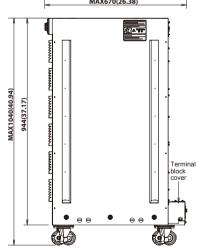




■ PCR30000WEA2/ PCR30000WEA2R PCR36000WEA2/ PCR36000WEA2R

- This figure shows 200 V model.
 The 400 V model includes a terminal block cover.
- MAX445(17.52) 430(16.93) MAX20 (0.79) 563(22.17) MAX670(26.38)





Model	Dimensions(mm(inch))(Maximum size)
PCR18000WEA2R	430(16.93")(445(17.52"))W×690(27.17")(785(30.91"))H×563(22.17")(670(26.38"))Dmm
PCR18000WEA2	430(16.93")(445(17.52"))W×690(27.17")(785(30.91"))H×563(22.17")(670(26.38"))Dmm
PCR24000WEA2R	430(16.93")(445(17.52"))W×690(27.17")(785(30.91"))H×563(22.17")(670(26.38"))Dmm
PCR24000WEA2	430(16.93")(445(17.52"))W×690(27.17")(785(30.91"))H×563(22.17")(670(26.38"))Dmm
PCR30000WEA2R	430(16.93")(445(17.52"))W×944(37.17")(1040(40.94"))H×563(22.17")(670(26.38"))Dmm
PCR30000WEA2	430(16.93")(445(17.52"))W×944(37.17")(1040(40.94"))H×563(22.17")(670(26.38"))Dmm
PCR36000WEA2R	430(16.93")(445(17.52"))W×944(37.17")(1040(40.94"))H×563(22.17")(670(26.38"))Dmm
PCR36000WEA2	430(16.93")(445(17.52"))W×944(37.17")(1040(40.94"))H×563(22.17")(670(26.38"))Dmm

Options



■ GPIB Interface Boards IB07-PCR-WE

This board enables you to control the PCR-WEA/ WEA2 Series over GPIB.



■ Parallel-operation Cable (1 m) PC01-PCR-WE



■ Power-sync Cable (1 m) LC01-PCR-LE



■ Base Hold Angles
OP03-KRC



■ External-control Connector

OP01-PCR-WE (for DIGITAL I/O)



■ External-control Connector

OP02-PCR-WE (for ANALOG I/O)

■ Rack Mount Brackets

For PCR1000WEA/2000WEA/3000WEA2

KRB3-TOS (EIA inch rack)

KRB150-TOS (JIS millimeter rack)

For PCR6000WEA2(R)

KRB6 (EIA inch rack)

KRB300 (JIS millimeter rack)

For PCR12000WEA2(R)

KRB9 (EIA inch rack)

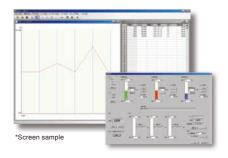
KRB400-PCR-LE (JIS millimeter rack)

■ Input Power Cable

Appropriate	Model	Model	Cable	Length	Nominal cross sectional area	Input terminal
PCR1000WEA/2000WEA	1P2W input	AC5.5-1P3M-M6C-3S	Single core, 3 pcs.	3 m	5.5 mm ²	M6
PCR3000WEA2	1P2W input	AC14-1P3M-M6C-3S	Single core, 3 pcs.	3 m	14 mm ²	M6
PCR6000WEA2R	3P3W 200 V input	AC5.5-1P3M-M5C-4S	Single core, 4 pcs.	3 m	5.5 mm ²	M5
PCR6000WEA2R	3P3W 400 V input	AC5.5-1P3M-M5C-4S	Single core, 4 pcs.	3 m	5.5 mm ²	M5
PCR6000WEA2	3P4W 400 V input	AC5.5-1P3M-M5C-5S	Single core, 5 pcs.	3 m	5.5 mm ²	M5
PCR12000WEA2R	3P3W 200 V input	AC14-1P3M-M5C-4S	Single core, 4 pcs.	3 m	14 mm ²	M5
PCR12000WEA2R	3P3W 400 V input	AC5.5-1P3M-M5C-4S	Single core, 4 pcs.	3 m	5.5 mm ²	M5
PCR12000WEA2	3P4W 400 V input	AC5.5-1P3M-M5C-5S	Single core, 5 pcs.	3 m	5.5 mm ²	M5
PCR18000WEA2R	3P3W 200 V input	AC22-1P3M-M8C-4S	Single core, 4 pcs.	3 m	22 mm ²	M8
PCR18000WEA2R	3P3W 400 V input	AC8-1P3M-M8C-4S	Single core, 4 pcs.	3 m	8 mm ²	M8
PCR18000WEA2	3P4W 400 V input	AC8-1P3M-M5C-5S	Single core, 5 pcs.	3 m	8 mm ²	M5
PCR24000WEA2R	3P3W 200 V input	AC38-1P3M-M8C-4S	Single core, 4 pcs.	3 m	38 mm ²	M8
PCR24000WEA2R	3P3W 400 V input	AC14-1P3M-M8C-4S	Single core, 4 pcs.	3 m	14 mm ²	M8
PCR24000WEA2	3P4W 400 V input	AC14-1P3M-M5C-5S	Single core, 5 pcs.	3 m	14 mm ²	M5
PCR30000WEA2R	3P3W 200 V input	AC60-1P3M-M8C-4S	Single core, 4 pcs.	3 m	60 mm ²	M8
PCR30000WEA2R	3P3W 400 V input	AC22-1P3M-M8C-4S	Single core, 4 pcs.	3 m	22 mm ²	M8
PCR30000WEA2	3P4W 400 V input	AC22-1P3M-M5C-5S	Single core, 5 pcs.	3 m	22 mm ²	M5
PCR36000WEA2R	3P3W 200 V input	AC60-1P3M-M8C-4S	Single core, 4 pcs.	3 m	60 mm ²	M8
PCR36000WEA2R	3P3W 400 V input	AC22-1P3M-M8C-4S	Single core, 4 pcs.	3 m	22 mm ²	M8
PCR36000WEA2	3P4W 400 V input	AC22-1P3M-M5C-5S	Single core, 5 pcs.	3 m	22 mm ²	M5

■ Sequence Creation Software "Wavy"

SD032-PCR-WE (Wavy for PCR-WE)



The software that further enhances the waveform generation and sequence functions of the PCR-WEA/WEA2 Series.

Easy sequence control without programming knowledge!

Wavy is an application software that supports sequence creation and operation for Kikusui power supplies and electronic loads. Wavy allows you to create and edit sequences visually with just a mouse. Real-time graph-monitor function is equipped and enables monitoring and logging values of voltage and current. It is possible to operate the power supply with the feeling of remote control by direct control function.

■Output Terminal Box

Easy to select output mode "single-phase, single-phase 3-wire, and 3-phase" without re-wiring.

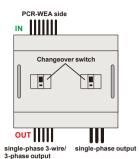
- 2 lineups depend on output power, "6 kVA to 18 kVA model" and "24 kVA to 36 kVA model".
- Toggle between "single-phase" or "single-phase 3-wire/3-phase" output terminal using main unit switch.



An output terminal box gives output mode selection "single-phase, single-phase 3-wire and 3-phase" of PCR-WEA/WEA2 series.

Selectable switches equipped in its body achieve multi-phase output without output cable re-wiring.





Connection concept diagram

■ Lineup

	Model
Output terminal box (18 kVA)	OT01-PCR-WE
Output terminal box (36 kVA)	OT02-PCR-WE

■ Connecting cable

	Model	
For 6 k, 12 kVA (0.7 m)	AC14-7P0.7M-M5M6	
For 6 k, 12 kVA (1.4 m)	AC14-7P1.4M-M5M6	
For 18 kVA (0.7 m)	AC22-7P0.7M-M6M6	
For 18 kVA (1.4 m)	AC22-7P1.4M-M6M6	

	Model
For 24 kVA (0.7 m)	AC22-7P0.7M-M6M8
For 24 kVA (1.4 m)	AC22-7P1.4M-M6M8
For 30 k, 36 kVA (0.7 m)	AC38-7P0.7M-M8M8
For 30 k, 36 kVA (1.4 m)	AC38-7P1.4M-M8M8

■ Specification

Item		OT01-PCR-WE	OT02-PCR-WE
Connectable AC power s	upplies	PCR6000WEA2(R), PCR12000WEA2(R), PCR18000WEA2(R) PCR24000WEA2(R), PCR30000WEA2(R), PCR36000WEA	
	Maximum voltage (phase voltage)	320 Vac	
Input/Output maximum	Maximum current (Single-phase 2 wire)	180 Aac	360 Aac
rating (AC)	Maximum current (Single-phase 3 wire/3-phase)	60 Aac	120 Aac
	Frequency	45 Hz to 400 Hz	
Type	M6 × 7P screw terminals	M8 × 7P screw terminals	
Input terminal	Arrangement/Quantity	U-V-W-N-N-G /1 piece	
Output terminal (Single-phase 2 wire)	Type/Arrangement/Quantity	M10 × 3P screw terminals/ L-N-G / 1 piece	
Output terminal Type		M6 × 5P screw terminals	M8 × 5P screw terminals
(Single-phase 3 wire/3-phase)	Arrangement/Quantity	U-V-W-N-G /1 piece	
Dimensions(W×H×D)/We	ight	445 mm×215 mm×410 mm / Approx. 13 kg (28.7 lb) 445 mm×270 mm×410 mm / Approx. 19 kg (41.9 li	

■6 kVA single-phase/three-phase output transformer **OT03-PCR-WEA**



DO-160 AC 230 V system Surge Voltage 360 V test is possible!

The OT03-PCR-WEA high-voltage transformer is a step-up transformer that can be used with the PCR-WEA series and the SD012-PCR-LE/WE avionics test software. Depending on the wiring, a single unit with 4U and 6 kVA output can be used in a single-phase or three-phase configuration.



■ OT03-PCR-WEA

- The device is designed to perform high-voltage tests on avionics equipment. Thanks to the built-in step-up transformer, it can handle 360 V DO-160 abnormal tests.
- Maximum output voltage: 440 Vrms
- Input voltage range: 100 V to 320 Vrms
- Voltage conversion ratio: input [1], output [1.34]
- Frequency range: 45 Hz to 1200 Hz
- THRU mode: High-voltage tests and routine tests can be performed without reconnection.
- The standard number of units in parallel: 2 units (12 kVA)
 Please consult us if you would like to use more than two units.
- Software control and the digital I/O ports used in the PCR-WEA series can be used without adjustments.
- Voltage sensing function: In addition to the main unit's sensing terminal, the voltage compensation function of the SD012 enables stable 360 V output even in the 800 Hz band.

Input power test system for onboard aircraft equipment

The input power supply test system for onboard aircraft equipment is a test system consisting of the AC power supply PCR-WEA series, the high-voltage transformer OT03-PCR-WEA, and the SD012-PCR-LE/WE avionics test software. The SD012-PCR-LE/WE can be used for various power input tests required by DO-160Section 16. Also, since the SD012-PCR-LE/WE includes the defense standard MIL-STD-704E/F, it can be used to test both commercial and defense aircraft components. It offers a highly versatile, all-in-one testing environment.

- Maximum capacity: AC 12 kVA / DC 12 kW
- Compatible voltages: AC 115 V series / AC 230 V series
- Wiring method: Switchable between single-phase and three-phase
- Testable frequencies:

DC / 400 Hz / 360 Hz to 650 Hz / 360 Hz to 800 Hz

- * To use OT03-PCR-WEA, SD012-PCR-LE/WE Ver. 2.00 or later is required.
- * When conducting the DO-160 Section 18 test, a separate bipolar power supply PBZ20-20A series is required.
- * Please contact us for the MIL-STD-461 CS101 test.

The never-ending evolution of power supplies!



PCR-WEA/WEA2 Series



Output voltage up 310 Vrms ► 320 Vrms

Transient response response speed 55 µs Output impedance reduction ▶▶▶ Reduced by **50** %

Improved output stability. >>> Increased stability in SLOW mode.

Interface options >>> Analog monitor output

Comparison with previous model

Model	PCR-WE/WE2 Series	PCR-WEA/WEA2 Series
Firmware	Ver 1.24	Ver 3.12 or later
Basic function	Output voltage 155/310 Vrms ±219/438 Vdc	Output voltage 160/320 Vrms ±226/452 Vdc
Applied functions	Same value regardless of the lower limit response setting for output impedance (reactance component).	Lower limit of output impedance (reactance component) FAST : reduced by 50 % MED : no change SLOW : 3x
Interface	None	Addition of analog monitor output option (factory option) * 6 kVA models and higher



1-1-3, Higashiyamata, Tsuzuki-ku, Yokohama, Kanagawa, 224-0023, Japan Phone:(+81)45-593-0200, Facsimile:(+81)45-593-7591, https://global.kikusui.co.jp/

KIKUSUI AMERICA, INC. 1-310-214-0000 www.kikusuiamerica.com



3625 Del Amo Blvd, Suite 160, Torrance, CA 90503 Phone : 310-214-0000 Facsimile : 310-214-0014

KIKUSUI TRADING (SHANGHAI) Co., Ltd. www.kikusui.cn Room 305, Shenggao Building, No.137, Xianxia Road, Shanghai City, China Phone: 021-5887-9067 Facsimile: 021-5887-9069

For our local sales distributors and representatives, please refer to "sales network" of our website.

Distributor:

■ All products contained in this catalogue are equipment and devices that are premised on use under the supervision of qualified personnel, and are not designed or produced for home-use or use by general consumers. ■ Specifications, design and so forth are subject to change without prior notice to improve the quality. ■ Product names and prices are subject to change and production may be discontinued when necessary. ■ Product names, company names and brand names contained in this catalogue represent the respective registered trade name or trade mark. ■ Colors, textures and so forth of photographs shown in this catalogue may differ from actual products due to a limited fidelity in printing. ■ Although every effort has been made to provide the information as accurate as possible for this catalogue, certain details have unavoidably been omitted due to limitations of space. ■ If you find any misprints or errors in this catalogue, it would be appreciated if you would inform us. ■ Please contact our distributors to confirm specifications, prices, accessories or anything that may be unclear when placing an order or concluding a purchasing agreement.

Printed in Japan Issue: May 2023 202305PDFEC51